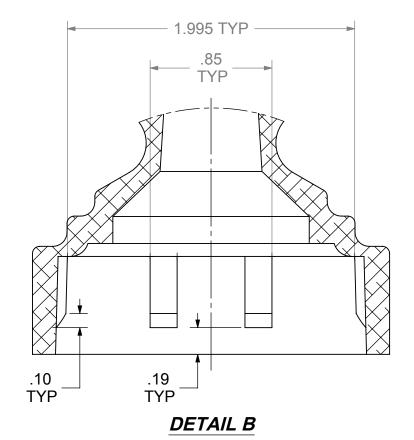
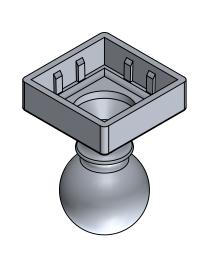


**SECTION A-A** 





NAME

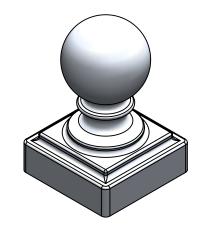
DRAWN

CHECKED

ENG APPR. MFG APPR.

COMMENTS:

Q.A.



	DIMENSIONS ARE IN INCHES TOLERANCES: FRACTIONAL±1/16" ANGULAR: MACH±1*BEND±1* TWO PLACE DECIMAL ±0.01
PROPRIETARY AND CONFIDENTIAL	THREE PLACE DECIMAL ±0.005
THE INFORMATION CONTAINED IN THIS DRAWING IS THE SOLE PROPERTY OF	MATERIAL A360 CAST ALUMINUM

NATIONWIDE INDUSTRIES IS PROHIBITED.

NATIONWIDE INDUSTRIES. ANY
REPRODUCTION IN PART OR AS A WHOLE
WITHOUT THE WRITTEN PERMISSION OF APPLICATION DO NOT SCALE DRAWING

## DATE NATIONWIDE INDUSTRIES EET 9-26-12

**BALL CAP 2in** PRESS FIT

**CS--NW242A** SCALE:1:1.25 WEIGHT:

## NOTES:

- 1. PART TO HAVE A NON-ABRASIVE FINISH.
  2. PART TO HAVE MIN. DRAFT ANGLE AS TOOLING REQUIRES.
  3. ANY AND ALL CHANGES TO MATERIAL OR FINISH MUST BE APPROVED BY NWI.
  4. ALL DIAMETERS TO BE CONCENTRIC WITHIN .005 UNLESS OTHERWISE SPECIFIED.
  5. ALL CORNERS TO BE .015 MAX R OR CHAMFER OR OTHERWISE NOTED.
  6. ALL DIMENSIONS ARE FINISHED PART DIMENSIONS.
  7. PART VOLUME: \_5.491 CU. IN.